



EPA Certified / Stationary Emergency

EPA Certified / S					ertifiea / St	ationary E	mergency
OUTPUT POWER OPTIONS			STANDBY RATING		sKVA		
Make	Voltage	Alternator	Phase	Hertz	kW/kVA	Amps	30% Voltage Dip
Stamford	600	S0L1-H41-17	3	60	8/10	10	32
	277/480	S0L1-H41-311	3	60	8/10	12	15
	120/208	S0L1-H41-311	3	60	8/10	28	10
	120/240	S0L1-H41-311	3	60	8/10	24	10
	120/240	S0L1-H41-311	1	60	6/6	25	9
	120/240	S0L1-J41-706	1	60	8/8	33	11
Marathon	600	281PSL5246	3	60	8/10	10	33
	277/480	281CSL1502	3	60	8/10	12	30
	120/208	281CSL1502	3	60	8/10	28	23
	120/240	281CSL1502	3	60	8/10	24	23
	120/240	281CSL1502	1	60	8/8	33	9
	120/240	281CSL1513	1	60	8/8	33	11



Engine Data

Manufacturer	Perkins
Model	403F-11
Aspiration	Naturally Aspirated
EPA Tier	4 Final
Charge Air Cooling System	Air-to-Air
Arrangement	Vertical Inline, 4-Cycle
Firing Order	1-2-3
Displacement: L (in.3)	1.13 (69.02)
Bore: mm (in.)	77.00 (3.03)
Stroke: mm (in.)	81.00 (3.19)
Compression Ratio	23:1
BMEP: psi (kPa)	83.83 (578)
Net Horsepower	12.6
Rated RPM	1800
Governor	Mechanical
Speed Regulation	±0.75%

Engine Liquid Capacity

Oil System: qt. (L)	6.34 (6.00)
Cooling System Capacity: gal (L)	1.37 (5.20)

Engine Electrical

Electric Volts: DC	12
Cold Cranking Amps	450
Battery(s) Required	1

Fuel System

Fuel Injection Type	Indirect
Fuel Pump Rate: gal/hr (L/hr)	0.28 (1.05)
Pump Pressure: in. H₂O (kPa)	50.00 (10.00)
Max Suction Head: ft (m)	2.63 (0.80)
Max Pressure Head: ft (m)	9.84 (3.00)
Recommended Fuel	Ultra Low Sulfur Diesel

Air Requirements

Air Filter(s) Type	Dry
Combustion Air Flow: CFM (m³/min)	31.78 (0.90)
Maximum Air Intake Restriction	
Clean: in. H₂O (kPa)	12.04 (3.00)
Dirty: in. H₂O (kPa)	25.69 (6.40)
Radiator Air Flow: CFM (m³/min)	1419.6 (40.2)

Exhaust System

Gas Temperature: °F (°C)	959.0 (515.0)
Gas Flow: CFM (m³/min)	84.76 (2.40)
Max Back Pressure: in. H₂O (kPa)	40.94 (10.20)
Exhaust Outlet Size: in. (mm)	1.34 (34.00)

Sound Level

Open Unit Without Exhaust: dBA 3.2 ft (1M) 78.5	
---	--

Filters and Quantity

Air Cleaner Quantity	1
Oil Filter(s) Quantity	1
Fuel Filter(s) Quantity	1

Fuel Consumption

At 100% of Power Rating: gal/hr (L/hr)	0.74 (2.80)
At 75% of Power Rating: gal/hr (L/hr)	0.58 (2.20)
At 50% of Power Rating: gal/hr (L/hr)	0.45 (1.70)
At 25% of Power Rating: gal/hr (L/hr)	N/A

Cooling System

Rejection to Radiation: kW (BTUM)	1.40 (79.62)
Rejection to Fluids: kW (BTUM)	9.00 (511.82)
Coolant Flow: gal/min (L/min)	8.59 (32.50)

GENERAL GUIDELINES FOR DERATION: Altitude: Derate 0.5% per 100m (328 ft.) Elevation above 1000m (3279 ft.) Temperature: Derate 1.0% per 10°C (18°F) temperature above 25°C (77°F)

RATINGS: All three-phase units are rated at 0.8 power factor. All single-phase units are rated at 1.0 power factor.

125° RATINGS: 125° apply to installations served by a reliable utility source. The standby rating is applicable to varying loads for the duration of a power outage. There is no overload capability for this rating. Ratings are in accordance with ISO-3046/1, BS 5514, AS 2789, and DIN 6271.For limited running time and base load ratings consult the factory. The generator set manufacturer reserves the right to change the design or specifications without notice and without any obligation or liability whatsoever.



Alternator Data

Manufacturer	Stamford
Туре	Self-Excited
Insulation Class	NEMA H
Temperature Rise	125°C Standby
Hertz	60
RPM	1800
Amortisseur Windings	Full
CFM Cooling Required	148
Voltage Regulator	AS540
Sensing	Single Phase
Voltage Regulation	1.0%

Alternator Data

Marathon
Self-Excited
NEMA N
125°C Standby
60
1800
Full
250
SE350
Single Phase
1.0%

Features

- BS EN 60034, BS5000, VDE 0530, NEMA MG1-32, IEC34, CSA C22.2-100, and AS1359 complaint
- IP23 enclosure
- Dynamically balanced to exceed BS6861:Part 1 Grade 2.5 vibration standard
- Quality assurance to BS EN ISO 9001
- · Self-ventilated and drip proof construction
- Two-thirds pitch stator and skewed rotor
- Heavy duty bearings
- · Fully guarded
- · Overexcitation protection
- Under frequency protection
- · Overload protection
- · Paralleling compatible
- · Single-phase sensing

Features

- NEMA MG1-32, BS5000, and IEC 34-1 compliant; CE & CSA Certified and UL Listed
- Self-ventilated and drip proof construction
- · Two-thirds pitch stator and skewed rotor
- · Wet wound, epoxied field windings
- Designed to withstand overspeeds of up to 125%
- · Analog voltage regulator
- Easy access front-panel adjustments
- Under-frequency, stability and voltage adjustments
- Internal provisions for automatic voltage build up from generator residual voltage
- · Electromagnetic interference filter

Control Panels



DeepSea 7310 MKII

Simultaneous Use of RS232 & RS485 Modbus RTU Support Fully Configurable Using USB, RS232 & RS485 IP65 Rating

6 Programmable Inputs & 8 Outputs UL & cUL Listed and CE Certified



Basler DGC2020

SAE J1939 Engine ECU Communications
4 Programmable Inputs & 10 Outputs
Modbus Communications With RS485
UL Recognized, CSA & CE Certified
IP 54 Front Panel Rating
NFPA 110 Level 1 Compatible
Manual Override Keyswitch
DGC2020HD Variant Available



Taylor Analog

Automatic CANBUS Engine Control Gauge Zeroing on Shutdown Auto-Off-Manual Control Switch Oil Pressure, Water Temperature, Battery Voltage and RPM Gauges AC Voltage, Frequency, Percent of Load, and Run-Time Metering LED Status Lights



Warranty

2 Year Standard

5 Year Comprehensive

Standard Features:

Heavy Duty Steel Base

Vibration Isolators

Oil Drain Valve with Extension

Coolant Drain Kit

High Ambient Unit Mounted Radiator

Battery Charger

Block Heater

Factory Powder Coating

Factory Load Test

Owner's Manual

Controller Options

DGC2020HD Controller

Fiber Optic Ethernet (DGC2020HD)

RS-232 Port & Generator Protection (DGC2020)

Flush or Surface Mount Remote Annunciator

Remote Mount Break Glass E-Stop Switch

Miscellaneous Options:

Generator Strip Heater

Spring Isolators

Line Circuit Breaker

Pad Type Battery Heater

Battery Heater Blanket

Oil Pan Heater

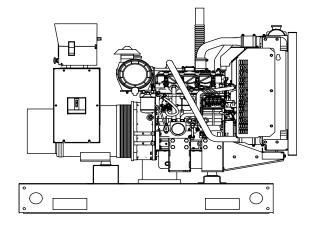
Open Unit

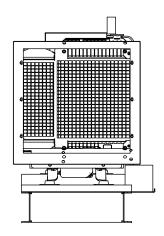
Options:

- · Radiator Duct Flange
- Flex Exhaust
- Critical Silencer
- Sub-Base Fuel Tank

Overall Size: 60"L x 26"W x 51"H Approximate Weight: 900 lbs.

Note: Dimensions and weights reflect standard open unit with no options and are subject to change.





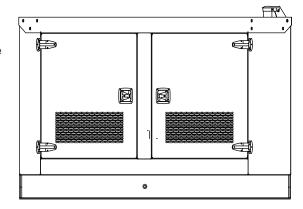
Standard Enclosed Unit

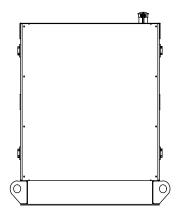
Options:

- Sound Attenuated Enclosure
- · Load Center, Lights & GFI Receptacle
- Sub-Base Fuel Tank

Overall Size: 78"L x 46"W x 46"H Approximate Weight: 1,200 lbs.

Note: Dimensions and weights reflect standard enclosed unit with no options and are subject to change.





Note: The above drawings are provided for reference only and should not be used for planning installation.

Contact your local distributor for more information.