TD200



EPA Certified / Stationary Emergency

EPA C			ertified / Stationary Emergency				
OUTPUT POWER OPTIONS			STANDBY RATING				
Make	Voltage	Alternator	Phase	Hertz	kW/kVA	Amps	30% Voltage Dip
Stamford	600	UCI274J17	3	60	200/250	241	1100
	277/480	UCI274J311	3	60	200/250	301	840
	120/208	UCI274J311	3	60	200/250	695	625
	120/240	UCI274J311	3	60	200/250	602	625
	120/240	UCI274J311	1	60	161/161	671	610
	120/240	UCI274H06	1	60	156/156	650	555
Marathon	600	431PSL6243	3	60	200/250	241	690
	277/480	431CSL6206	3	60	200/250	301	664
	120/208	431CSL6206	3	60	200/250	695	498
	120/240	431CSL6206	3	60	200/250	602	498
	120/240	431CSL6206	1	60	166/166	692	185
	120/240	431PSL6226	1	60	175/175	729	310
Marathon	277/480	431CSL6208	3	60	200/250	301	695
	120/208	431CSL6208	3	60	200/250	695	522
	120/240	431CSL6208	3	60	200/250	602	522
	120/240	431CSL6208	1	60	166/166	692	185



Engine Data

Perkins	
1106D-E70TAG5	
Turbocharged	
3	
Air-to-Air	
Vertical Inline, 4-Cycle	
1-5-3-6-2-4	
7.01 (427.78)	
105.00 (4.13)	
135.00 (5.32)	
16.8:1	
324.03 (2234.10)	
299.49	
1800	
Isochronous	
±0.76%	

Engine Liquid Capacity

Oil System: qt. (L)	18.49 (17.50)		
Cooling Capacity: gal (L)	5.55 (21.00)		

Engine Electrical

Electric Volts: DC	12
Cold Cranking Amps	925
Battery(s) Required	1

Fuel System

Fuel Injection Type	Electronic CRIN2	
Fuel Pump Rate: gal/hr (L/hr)	104.61 (396.00)	
Max Suction Head: in. H₂O (kPa)	-68.23 (-17.00)	
Max Pressure Head: in. H₂O (kPa)	40.13 (10.00)	
Recommended Fuel	Low Sulfur Diesel	

Air Requirements

Air Filter(s) Type	Dry	
Combustion Air Flow: CFM (m³/min)	597.00 (16.90)	
Maximum Air Intake Restriction		
Clean: in. H₂O (kPa)	16.05 (4.00)	
Dirty: in. H₂O (kPa)	32.11 (8.00)	
Radiator Air Flow: CFM (m³/min)	12078.0 (342.0)	

Exhaust System

Gas Temperature: °F (°C)	1027.0 (553.0)
Gas Flow: CFM (m³/min)	1358.6 (38.5)
Max Back Pressure: in. H₂O (kPa)	40.13 (10.00)
Exhaust Outlet Size: in. (mm)	4.56 (115.90)

Sound Level

Open Unit Without Exhaust: dBA 3.2 ft (1M)	101.7	
open one maleut Extrades ab tose it (1111)	101.7	

Filters and Quantity

Air Cleaner Quantity	1
Oil Filter(s) Quantity	1
Fuel Filter(s) Quantity	2

Fuel Consumption

At 100% of Power Rating: gal/hr (L/hr)	15.61 (59.10)
At 75% of Power Rating: gal/hr (L/hr)	14.37 (54.40)
At 50% of Power Rating: gal/hr (L/hr)	11.49 (43.50)
At 25% of Power Rating: gal/hr (L/hr)	7.79 (29.50)

Cooling System

Rejection to Charge Cooler: kW (BTUM)	47.4 (2695.6)
Rejection to Coolant & Oil: kW (BTUM)	91.9 (5226.3)
Coolant Flow: gal/min (L/min)	226.4 (108.0)

GENERAL GUIDELINES FOR DERATION: Altitude: Derate 0.5% per 100m (328 ft.) Elevation above 1000m (3279 ft.) Temperature: Derate 1.0% per 10°C (18°F) temperature above 25°C (77°F)

RATINGS: All three-phase units are rated at 0.8 power factor. All single-phase units are rated at 1.0 power factor.

125° RATINGS: 125° apply to installations served by a reliable utility source. The standby rating is applicable to varying loads for the duration of a power outage. There is no overload capability for this rating. Ratings are in accordance with ISO-3046/1, BS 5514, AS 2789, and DIN 6271.For limited running time and base load ratings consult the factory. The generator set manufacturer reserves the right to change the design or specifications without notice and without any obligation or liability whatsoever.



Alternator Data

Manufacturer	Stamford			
Туре	PN	PMG		
Insulation Class	NEN	NEMA H		
Temperature Rise	125°C \$	125°C Standby		
Hertz 60		0		
RPM	1800			
Amortisseur Windings	Full			
CFM Cooling Required	1463			
Voltage Regulator	MX341 MX321			
Sensing	Single Phase	Three Phase		
Voltage Regulation	1.0%	0.50%		

Alternator Data

Manufacturer	Marathon	
Туре	PMG	
Insulation Class	NEMA N	
Temperature Rise	125°C Standby	
Hertz	60	
RPM	1800	
Amortisseur Windings	Full	
CFM Cooling Required	1200	
Voltage Regulator	DVR2400	PM500
Sensing	Three Phase	Three Phase
Voltage Regulation	0.25%	0.25%

Features

- BS EN 60034, BS5000, VDE 0530, NEMA MG1-32, IEC34, CSA C22.2-100, and AS1359 complaint
- · IP23 enclosure
- Dynamically balanced to exceed BS6861:Part 1 Grade 2.5 vibration standard
- · Quality assurance to BS EN ISO 9001
- Self-ventilated and Drip proof construction
- · Two-thirds pitch stator and skewed rotor
- · Heavy duty bearings
- · Fully guarded
- Overexcitation protection
- Under frequency protection
- Analog input
- · Overvoltage protection
- Paralleling compatible

Features

- NEMA MG1-32, BS5000, and IEC 34-1 compliant; CE & CSA Certified and UL Listed
- Self-ventilated and drip proof construction
- · Two-thirds pitch stator and skewed rotor
- · Wet wound, epoxied field windings
- · Designed to withstand overspeeds of up to 125%
- · Hybrid analog/digital voltage regulator
- · Under frequency protection
- · Under frequency indication light
- · Less than one cycle response time
- Over excitation protection
- Over excitation indication light
- · Easy access front-panel adjustments
- · Over voltage protection shutdown

Control Panels



DeepSea 7310 MKII

Simultaneous Use of RS232 & RS485 Modbus RTU Support Fully Configurable Using USB, RS232 & RS485 IP65 Rating

6 Programmable Inputs & 8 Outputs UL & cUL Listed and CE Certified



Basler DGC2020

SAE J1939 Engine ECU Communications
4 Programmable Inputs & 10 Outputs
Modbus Communications With RS485
UL Recognized, CSA & CE Certified
IP 54 Front Panel Rating
NFPA 110 Level 1 Compatible
Manual Override Keyswitch
DGC2020HD Variant Available



Taylor Analog

Automatic CANBUS Engine Control Gauge Zeroing on Shutdown Auto-Off-Manual Control Switch Oil Pressure, Water Temperature, Battery Voltage and RPM Gauges AC Voltage, Frequency, Percent of Load, and Run-Time Metering LED Status Lights



Warranty

2 Year Standard

5 Year Comprehensive

Standard Features:

Heavy Duty Steel Base

Vibration Isolators

Oil Drain Valve with Extension

Coolant Drain Kit

High Ambient Unit Mounted Radiator

Battery Charger

Block Heater

Factory Powder Coating

Factory Load Test

Owner's Manual

Controller Options

DGC2020HD Controller

Fiber Optic Ethernet (DGC2020HD)

RS-232 Port & Generator Protection (DGC2020)

Flush or Surface Mount Remote Annunciator

Remote Mount Break Glass E-Stop Switch

Miscellaneous Options:

Generator Strip Heater

Spring Isolators

Line Circuit Breaker

Pad Type Battery Heater

Battery Heater Blanket

Oil Pan Heater

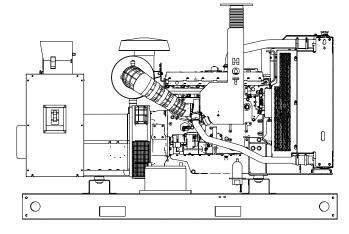
Open Unit

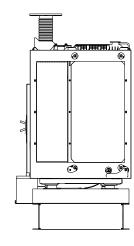
Options:

- · Radiator Duct Flange
- Flex Exhaust
- Critical Silencer
- Sub-Base Fuel Tank

Overall Size: 98"L x 36"W x 67"H Approximate Weight: 3,650 lbs.

Note: Dimensions and weights reflect standard open unit with no options and are subject to change.





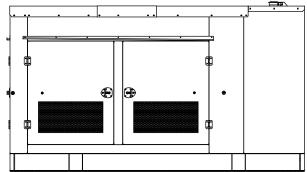
Standard Enclosed Unit

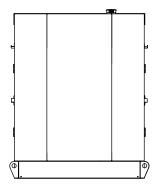
Options:

- Sound Attenuated Enclosure
- · Load Center, Lights & GFI Receptacle
- Sub-Base Fuel Tank

Overall Size: 136"L x 60"W x 68"H Approximate Weight: 5,750 lbs.

Note: Dimensions and weights reflect standard enclosed unit with no options and are subject to change.





Note: The above drawings are provided for reference only and should not be used for planning installation.

Contact your local distributor for more information.